## MyHealth360°



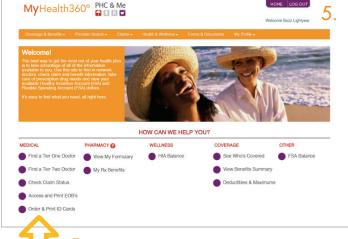
## How to access your temporary MyHealth360 medical identification card online

- 1. Call customer service at 877.601.3835 and ask for your ID number and group number
- 2. Go to our Member Portal at www.myhealth360piedmont.com
- Enter your "User Name" and "Password" to log in. Or, if you have not registered, do so by selecting "Create an Account"




4. To create a new account, enter the requested information, including your "ID Number" and "Group Number"

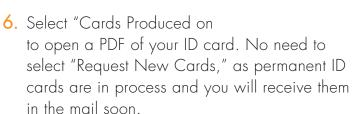


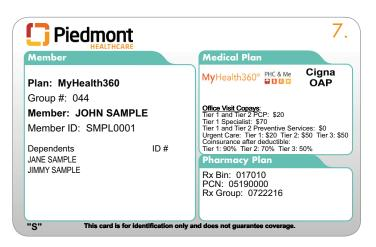


5. From the Member Portal homepage select "Order & Print ID Cards"









- 7. Print your temporary ID card
- 8. Watch your home mail for your permanent ID card.



If you have any questions, call customer service at 877.601.3835. You will receive your permanent MyHealth360 ID card in the mail soon.



The Piedmont product is administered by QualCare. Not Available in all States. All QualCare products and services are provided exclusively by or through operating subsidiaries of Cigna Corporation, including QualCare, Inc. and Cigna Health and Life Insurance Company. The QualCare name, logo, and other QualCare marks are owned by Cigna Intellectual Property, Inc.